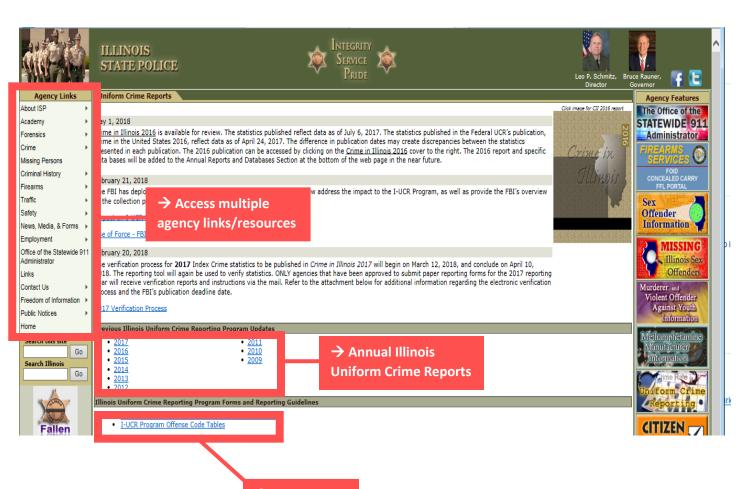
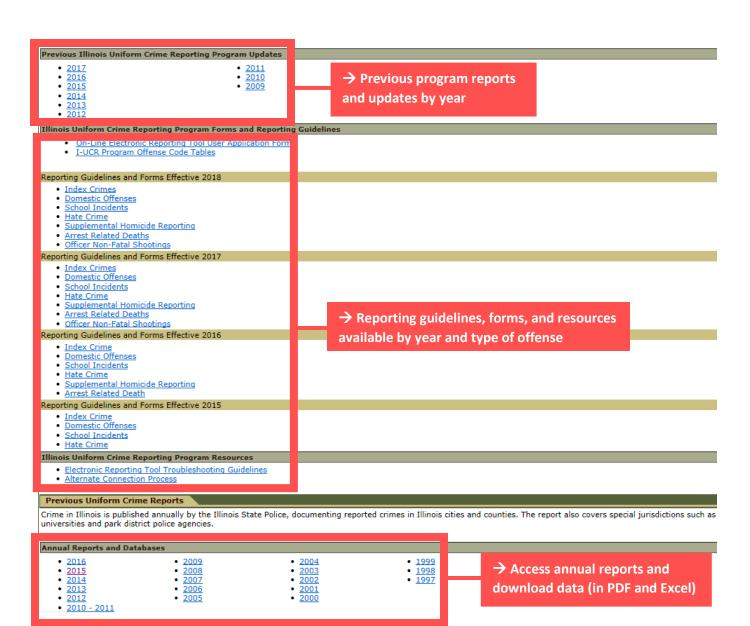
# Getting Started Guide – Illinois State Police Uniform Crime Reports

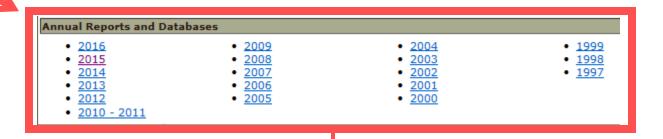
## Home page access



→ Listing of offense codes



# Annual Reports and Databases – overview of fields



→ Users may access annual reports and data based on the year of interest

# Annual Reports and Databases – 1<sup>st</sup> example

→ In this example, we want to look at the index crime and crime rate data for 2015 in Illinois

## Annual Reports and Fatabases 2009

- 2008 2015
  - 2007 2013 2006
  - 2012 2005 2010 - 2011

- 2004
- 2003 2002
- 2001 2000

→ Then, we select 'Index Crime & Crime Rate Data'

- 1999
- 1998 1997

## CONTENTS

- Dedication
   Law Enforcement Officers Killed

### INTRODUCTION

- The Illinois Uniform Crime Reporting (I-UCR) Program
- Crime Statistics Interpretation Consideration
- I-UCR Reporting Agencies
   The Crime Index/Crime Rate
- Index Crime Offense Classification
- Index Crime Offense Scoring
   Index Crime and Drug Offense Arrest Data

## SECTION I - INDEX CRIME & CRIME RATE DATA

- Introduction
   State Index Crime Offense Rates
- State Index Crime Arrest Rates State of Illinois Totals
- County Totals, Sheriff's Offices, Police Departments
- State Agencies

- Introduction
- Domestic Offenses

## SECTION III - HATE CRIME

- Introduction Hate Crime

## SECTION IV - SCHOOL INCIDENTS

- Introduction
   School Incidents
- Agencies with No Reportable Incidents
- Agencies Exempt from School Incident Reporting

## SECTION V - LAW ENFORCEMENT EMPLOYEES

- Introduction
   Law Enforcement Employee Information

## SECTION VI - APPENDIX

Multi-County Agencies

The Crime in Illinois 2015 report files located in each section above are in pdf format. If you do not have the capability to read or print this format, download the free Adobe Acrobat Reader.

# Annual Reports and Databases – 1<sup>st</sup> example output

## **Index Crime Offense & Crime Rate Data**

This section primarily focuses on Index Crime offenses and arrests, and drug arrests reported to police. The Illinois Uniform Crime Reporting Program Index Crime offenses include the categories of criminal homicide, rape, robbery, aggravated battery/aggravated assault, burglary, theft, motor vehicle theft, arson, and human trafficking commercial sex acts and human trafficking involuntary servitude. The state of Illinois Index Crime offense and arrest rate comparison for 2015 and 2014 are presented on Page 15, followed on Page 16 by the state of Illinois primary page.

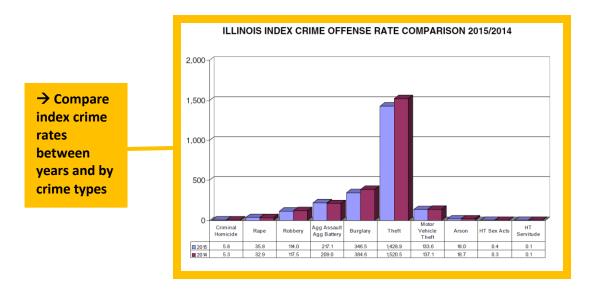
The state of Illinois primary page provides a compilation of statistics reported by participating police departments, sheriff's offices, and statewide law enforcement agencies. Statistics include Index Crime offenses, arrests, and associated crime rates per 100,000 inhabitants; Drug offense arrests; Domestics Offenses, Hate Crimes, and School Incidents.

Following the state of Illinois primary page is an alphabetical listing of primary pages for Illinois counties. County totals reflect crime data reported by police departments and the sheriff's office located within the county; however, data reported from state agencies is excluded. Below each county primary page is a listing of agencies within the county that submitted data for the 2015 and/or 2014 reporting years. The Sheriff's Department is listed first, unless the agency was non-compliant and did not submit data for the 2015 and 2014 reporting years. An alphabetical listing of the remaining agencies in the county that submitted data follows. The Index Crime rate, as well as Index Crime offense category totals are provided for each agency.

→ Brief overview of crime categories, calculations, and reported county totals available for download as PDF

Jurisdiction	County	Population	Calculation	Total Crime Index
City	County 1	75,000	0.750 X 2,500 =	1,875
City	County 2	25,000	0.250 X 2,500 =	625
	Total	100,00	Total	2,500


→ Breakdown calculations of total crime index



2015 Population: 5,246,456 **Cook County** 2014 Population: 5,240,700 UCR Reporting Agencies' Index Crime Offenses (Excludes State Agencies) Aggravated Battery/ Assaut Human Trafficking Burglary Year Population Sex Acts Servitude 100,000 Crime Homicide LAGRANGE PARK PD 2015 13,685 2014 13,676 636.2 2015 2014 15,808 15,774 929.9 1,077.7 147 170 LAGRANGE PD 99 138 33 22 LANSING PD 1,152 28,555 5,204.0 1,486 1,263 4,424.3 147 142 LEMONT PD (MCA) 21 12 16,611 2014 1,071.6 178 LINCOLNWOOD PD 12,710 3,178,6 47 332 LOYOLA UNIVERSITY OF CHICAGO PD 2015 N/C N/C 2014 142 116 LYONS PD 2015 10,783 1,252.0 10,793 2015 19,190 3,376.8 19 17 13 2014 19,182 5,009.9 0 26 69 772 63 2015 2014 24,141 24,174 3,608.0 3,702.3 113 108 31.2 365 98 108 MAYWOOD PD 13 24 16 221 2015 232 15,086.2 22 232 23,706.9 30 25,532 25,541 1,237.7 1,624.8 MELROSE PARK PD MERRIONETTE PARK PD 2015 1,896 2014 (1) 1.893 1,320.7 25 19 14,932 14,948 121 132 225 166 MIDLOTHIAN PD 2,598.4 13 19 2,328.1 348 2014 MORAINE VALLEY COMMUNITY COLLEGE PD 2015 67 MORTON COLLEGE PD N/C 2014 18 MORTON GROVE PD 2015 23,548 1,125,4 \*\* Verified 2015 agency data through the verification process. (Y) Yes, (N) No MCA = Multi-county agency N/C = Not able to calculate -- Noncompliant/failure to report

# Annual Reports and Databases – 2<sup>nd</sup> example

→ In this example, we want to download 2015/2014 drug arrest data



→ Scroll down to access datasets available for download for each annual report and database

2015/2014 Index Crime Offense & Drug Arrest Data [xlsx format]

ription [pdf format]

- 2015/2014 Domestic Offenses Data [xlsx format]
- <u>Domestic Offenses Data Record Layout and Field Contents Description [pdf format]</u>
- 2015/2014 Hate Crime Data [xlsx format]
- Hate Crime Data Record Layout and Field Contents Description [pdf format]
- 2015 School Incidents Data (xlsx format)
- School Incidents Data Record Layout and Field Contents Description (pdf format)

Please contact the I-UCR Program at 217-557-6482 should you have any questions regarding the contents of this publication.

# Annual Reports and Databases – 2<sup>nd</sup> example output

